



CONTENTS

What Can You Expect From Me?

Let's Find Your Dream Home!

• The Home Buying Process

Preparing to Buy

- But 1st, Get Pre-Approved!
- Pre-Qualified vs Pre-Approved
- Questions to Ask Lenders
- Home Loan Application Checklist

Finding Your Dream Home

- House Wants & Needs List
- House Hunting Tips

Making an Offer

Negotiations

Under Contract & In Escrow

What Not to Do

Final Steps Before Closing


• Homeowners Insurance

Cleared to Close

Closing Day



WHAT CAN YOU EXPECT FROM ME?



Kathy Koster

My goal is to provide my clients with a home-buying experience that is both seamless and well-informed.

र्का इक्प्रांत स्ट्रांक स्थापन क्यां क्षेत्र के क्यां क्या

- Property Search: I will conduct a comprehensive search based on your preferences.
- Market Analysis: I provide experienced insight into market trends, pricing, and property comparisons.
- Property Tours: Arrange and guide my clients through property viewings.
- Negotiations: I will advocate for the best terms and price during the purchasing process.
- Contract Assistance: I help clients understand and navigate the complexities of real estate contracts.
- Coordination: I love to assist in managing the logistics of inspections, appraisals, and other necessary processes.
- Guidance: I offer advice on neighbourhood's, schools, and local amenities.





705.931.0644



sold@kathleenkoster.ca



www.kathleenkoster.ca



Forest Hill Real Estate Inc TK&Co

YOU CAN ALSO FIND ME ON










LET'S FIND YOUR DREAM HOME!

I am here to guide you through the process, every step of the way.



THE HOME BUYING PROCESS



PREPARING TO BUY


- >> Determine HOW MUCH YOU CAN SPEND
- >> Save FOR A DOWN PAYMENT
- »CheckYOUR CREDIT
- >> Get Pre-Approved FOR A HOME LOAN



House shopping is an exciting time!

BUT 1ST, GET PRE-APPROVED

GET PRE-APPROVED FOR A LOAN FIRST SO YOU CAN BE READY TO MAKE AN OFFER WHEN YOU FIND A HOME THAT YOU LOVE.



PRE-QUALIFIED VS PRE-APPROVED

Mat's the difference?

PRE-QUALIFIED

In order to be pre-qualified, a lender may or may not check your credit score and won't require documentation, only going off what you tell them. This will give you an "idea" only what you could qualify for, when you're serious about buying, you'll need to get pre-approved.

PRE-APPROVED

To be pre-approved, the lender will pull your credit and ask you for documentation to verify your finances. Before making an offer on a house, it is best to get pre-approved to show sellers your offer is serious and that a lender has already approved you for enough money to purchase the home.




QUESTIONS TO ASK

WHEN CHOOSING A LENDER

Not all lenders are the same, and the type of loans available, interest rates, and fees can vary. Here are some questions to consider when interviewing lenders:

- Which types of home loans do you offer?
- What will my interest and annual percentage rates be?
- Do I qualify for any special programs or discounts?
- What estimated closing costs can I expect to pay?
- What is your average loan processing time?



HOME LOAN APPLICATION DOCUMENTS CHECKLIST

TO DETERMINE LOAN ELIGIBILITY, LENDERS TYPICALLY REQUIRE THE FOLLOWING TYPES OF DOCUMENTS FROM EACH APPLICANT.

Tax returns: last 2 years Letters from Employers to confirm employment
Pay stubs: last 2 months
Any additional income documentation: pension, investments, retirement, child support etc.
ASSETS
Bank statements: 2 most recent checking and savings account statements
Retirement account statement, GIC statements, TFSA statements, etc.
Other assets: statements and summaries of stocks, bonds, etc.
OTHER
2 Forms of ID such as a copy of driver's license and passport
Addresses for the past 2-5 years and landlord's contact info if applicable
Student loan statements: showing current and future payment amounts
Documents relating to any of the following if applicable: divorce, bankruptcy, collections, judgements or pending lawsuits



INCOME

705.931.0644

The Deal Breaker List

YOUR WANTS & NEEDS LIST

No house is perfect, but this will help me find the best match for you.

TYPE OF HOME: • Single Family Home	Townhouse	Condo
CONDITION OF HOME:		
 Move-In Ready DESIRED FEATURES: 	• Some Work Needed is OK	Fixer Upper (Circle)
Bedrooms. Bathrooms.	oms. • Car Garage •	Small or Large Yard
Ideal Square Footage: Desired Location/Neighborhoo	od/School District:	
MUST HAVE	WOULI	D LIKE TO HAVE

Kathy Koster Realtor®

HOUSE HUNTING TIPS

When looking for a home,



INVESTIGATE THE AREA

Drive around neighborhoods that interest you to get a feel of the area, how the homes are cared for, what traffic is like, etc.

ASK AROUND



Talk to family, friends and co-workers to see if anyone might know of a house for sale in an area you're interested in. One of them may even know of someone that's thinking about selling but hasn't put the house on the market yet.



KEEP AN OPEN MIND

Finding your dream home isn't always an easy task! Have a priorities list but keep an open mind when viewing houses.

TAKE PICTURES & NOTES



When you visit multiple houses it gets difficult to remember specific details about each one. Take photos and notes while touring houses so that you can reference them later when comparing the properties that you've seen.

BE READY TO MAKE AN OFFER



When you find a home you want to buy, keep in mind there may be others interested in it as well. Be ready to make a solid offer quickly in order to have the best chance at getting that home.

MAKING AN OFFER

When you have found a home that you're interested in buying, we will quickly and strategically place an offer.

There are several factors to consider that can make your offer more enticing than other offers:

PUT IN A COMPETITIVE OFFER

Together we will decide on a reasonable offer price based on:

- > Current market conditions
- > Comparable properties recently sold in the area
- > The property value of the house
- > The current condition of the house

PAY IN CASH VS. LOAN

Paying in cash versus taking out a loan offers a faster closing timeline and less chances of an issue arising, which ultimately makes it more appealing to sellers.

PUT DOWN A LARGER DEPOSIT

An offer that includes a larger deposit presents a more serious and competitive offer.

ADD A PERSONAL TOUCH

Include a letter to the sellers with your offer, to let them know what you love about their home. Adding this personal touch can make you stand out from the rest, giving you an advantage over other offers.


OFFER A SHORTER CLOSING TIMELINE

An offer with a shorter timeframe for closing is generally more attractive to sellers over one with an extended time period with a house sale contingency. A typical closing timeframe is 30-45 days.



NEGOTIATIONS

A SELLER CAN ACCEPT OR DECLINE YOUR OFFER, OR COME BACK WITH A COUNTER OFFER. IF THEY SEND YOU A COUNTER OFFER, BE PREPARED TO NEGOTIATE AND IDENTIFY REASONABLE TERMS FOR BOTH PARTIES. THIS PROCESS CAN GO BACK AND FORTH UNTIL AN AGREEMENT IS MADE.



WHILE YOUR UNDER CONTRACT

Once you and the seller have agreed on terms, a sales agreement is signed and the house is officially under contract. Here are the steps that follow:

YOUR DEPOSIT WILL BE PLACED INTO A TRUST ACCOUNT

Your deposit money will be put into a trust account with the sellers real estate brokerage. They will manage all the funds and documents required for closing. Your deposit will go towards your down payment which is paid at closing.

SCHEDULE A HOME INSPECTION

Home inspections are optional but highly recommended to make sure that the home is in the condition for which it appears. Inspections are typically completed within 10-14 days after signing the sales agreement.

RENEGOTIATE IF NECESSARY

The home inspection will tell you if there are any dangerous or costly defects in the home that need to be addressed. You can then choose to either back out of the deal completely, ask for the seller to make repairs, or negotiate a lower price and handle the repairs yourself.

COMPLETE YOUR MORTGAGE APPLICATION

Once you've come to an agreement on the final offer, it's time to finalize your loan application and lock in your interest rate if you haven't done so already. You may need to provide additional documentation to your lender upon request.

ORDER AN APPRAISAL

An appraisal will be required by your lender to confirm that the home is indeed worth the loan amount. The appraisal takes into account factors such as similar property values, the home's age, location, size and condition to determine the current value of the property.

WHAT NOT TO DO



DURING THE HOME BUYING PROCESS IT'S IMPORTANT NOT TO DO ANY OF THE FOLLOWING UNTIL AFTER THE HOME BUYING PROCESS IS COMPLETE:

- BUY OR LEASE A CAR
- × CHANGE JOBS
- MISS A BILL PAYMENT
- OPEN A LINE OF CREDIT
- **MOVE MONEY AROUND**
- MAKE A MAJOR PURCHASE

Any of these changes could jeopardize your loan approval. It's standard procedure for lenders to also do a final credit check before closing.



FINAL STEPS BEFORE CLOSING


INSURANCE REQUIREMENTS

Most lenders require both homeowner's insurance and title insurance. See the following pages for more detailed information on each of these.

FINAL WALK THROUGH

Within 24 hours of closing we will do a final walk through of the home before signing the final paperwork. This last step is to verify that no damage has been done to the property since the inspection, that any agreed upon repairs have been completed, and that nothing from the purchase agreement has been removed from the home.

Mext Step - Mosing!



HOMEOWNERS INSURANCE

WHY DO YOU NEED HOMEOWNERS INSURANCE?

Homeowners insurance protects your home and possessions against damage and theft and is required by lenders before finalizing your loan. Policies vary and are completely customizable, so it's recommended to get quotes from multiple companies to compare price, coverage and limits.

WHAT DOES THIS INSURANCE COVER?

Homeowners insurance typically covers destruction and damage to the interior and exterior of a home due to things like fire and vandalism. It also covers loss or theft of possessions, and personal liability for harm to others.

WHAT DOESN'T IT COVER?

Most policies do not cover flood or storm damage, and you may need to purchase an additional policy for this type of coverage.

WHAT ARE POLICY RATES BASED ON?

Rates are mostly determined by the insurer's risk that you will file a claim. The risk is based on your personal history of claims, frequency and severity of claims, past history of claims on the home, as well as the neighborhood statistics and the home's condition.

HOW CAN YOU QUALIFY FOR DISCOUNTS?

Many insurance companies offer discounts to seniors, and also to customers who have multiple policies with them, like auto or health insurance. Having a security system, smoke alarms and carbon monoxide detectors can also lower annual premium rates. When getting quotes, be sure to ask each company about their discounts and cost savings options.



TITLE INSURANCE

WHAT IS TITLE INSURANCE?

Title insurance protects the lender and/or homeowner from financial loss against claims regarding the legal ownership of a home.

HOW DOES TITLE INSURANCE COVERAGE WORK?

There are two types of title insurance: one for lenders and another for homeowners. Lender's title insurance is required by lenders but it does not cover you. A separate homeowners policy is needed to protect yourself from a claim on your home.

IS A TITLE SEARCH SUFFICIENT?

While most lenders require a title search, the title insurance ensures that if anything is missed during the search, those insured will be protected if any legal issues arise.

HOW MUCH DOES TITLE INSURANCE COST?


Title insurance is a one-time fee that is paid at closing, which costs between \$500-\$3,500 depending on the provider (please confirm with your lawyer regarding your title insurance).



CLEARED TO CLOSE

Closing is the final step

of the buying process. On the day of closing, both parties sign documents, funds are dispersed, and property ownership is formally transferred from the seller to the buyer.



"Congratulations, you made it to Closing Day!"

On the day of closing you will going over and sign the final paperwork, and submit a cashier's check (or previously arranged wire transfer) to pay the remaining down payment and closing costs.

ITEMS TO BRING TO CLOSING:

Government Issued Photo ID

Homeowner's Insurance Certificate

Einadifendofhansels Agreens heinert's Check

S

Enjoy Your New-Home!





Melcome Home

Kathy Koster
Realtor®
705.931.0644

